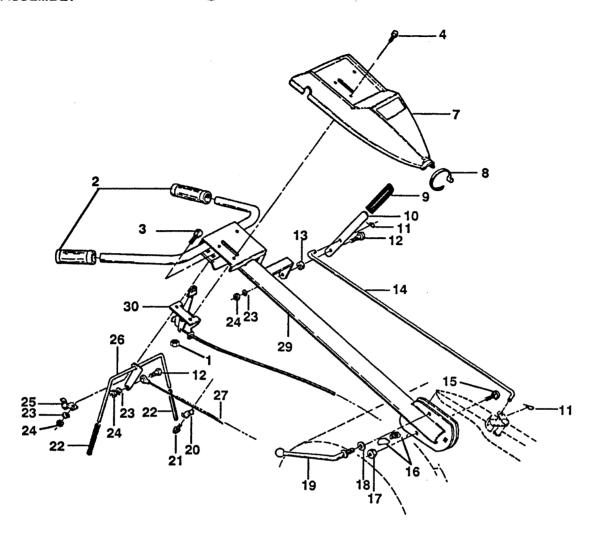
ILLUSTRATED PARTS BREAKDOWN

5 HP 17" CRT REAR TINE TILLER MODEL NO. CRT50 (HRT5B) 954 00 02-71

5 HP 17" CRT TILLER -- MODEL NUMBER CRT50

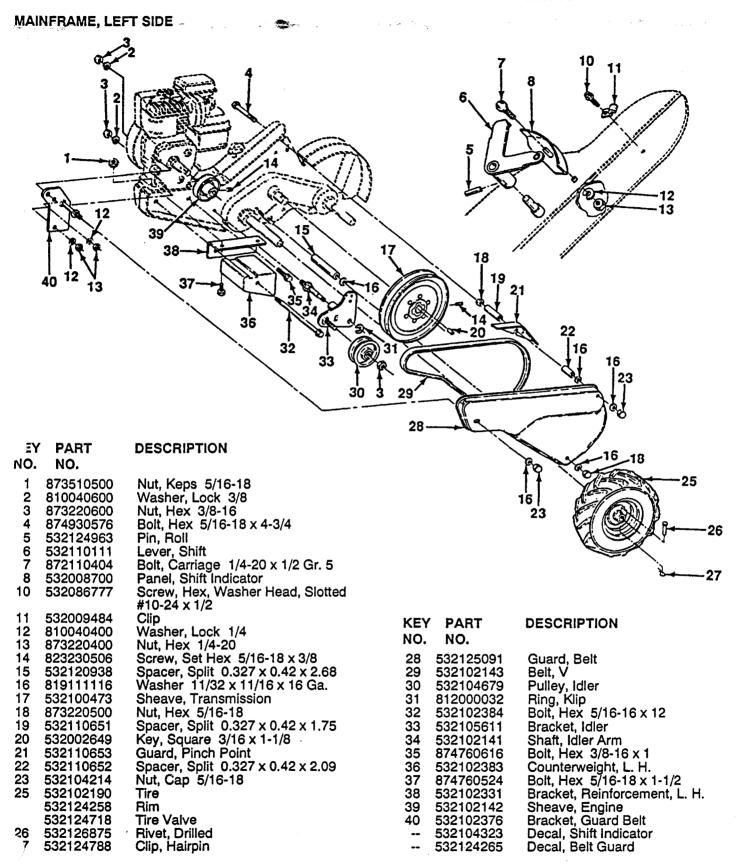
HANDLE ASSEMBLY



4 871091008 Screw, Truss Hd. #10-24 UNC x 1/2 7 532126956 Panel, Control 8 532104164 Tie, Cable 9 532124797 Grip, Handle 10 532109335 Handle, Shift 11 532124788 Clip, Hairpin 12 532081328 Bolt, Shoulder 13 532109313 Grommet, Rubber 14 532109337 Rod, Shift 15 53210337 Rod, Shift 16 53210337 Rod, Shift 17 532127605 Manual, Owner's (English)	KEY NO.	PART NO.	DESCRIPTION	KEY NO.	PART NO.	DESCRIPTION
16 532109229 Lock, Handle 532127607 Manual, Parts (English) 17 532005394 Nut 3/8-16 532127608 Manual, Parts (French) 18 819131611 Washer 13/32 x 1 x 11 Ga 532126951 Decal, Instruction 18 619131611 Decal, Control Panel 19 53210614 Decal, Hand Placement	3 4 7 8 9 10 11 12 13 14 15 16 17	532009266 872140404 871091008 532126956 532104164 532124797 532109335 532124788 532081328 532109313 532109337 872110608 532109229 532005394	Grip, Handle Bolt, Carriage 1/4-20 Screw, Truss Hd. #10-24 UNC x 1/2 Panel, Control Tie, Cable Grip, Handle Handle, Shift Clip, Hairpin Bolt, Shoulder Grommet, Rubber Rod, Shift Bolt, Carriage 3/8-16 x 1 Gr. 5 Lock, Handle Nut 3/8-16	19 20 21 22 23 24 25 26 27 29 30	532109228 532009484 532086777 532102604 810040400 873220400 532102744 532105216 532102162 532125011 532127605 532127606 532127607 532127608 532127608 532127608 532126951 532124624	Clip Screw, Hex Washer Hd. Slotted #10-24 x 1/2 Grip, Bar, Control Washer, Lock 1/4 Nut, Hex 1/4-20 Clamp, Bar, Control Bar Assembly, Control Cable, Clutch Handle Control, Throttle Manual, Owner's (English) Manual, Owner's (French) Manual, Parts (English) Manual, Parts (French) Decal, Instruction Decal, Control Panel

NOTE: All component dimensions given in U.S. inches. 1 inch = 25.4 mm

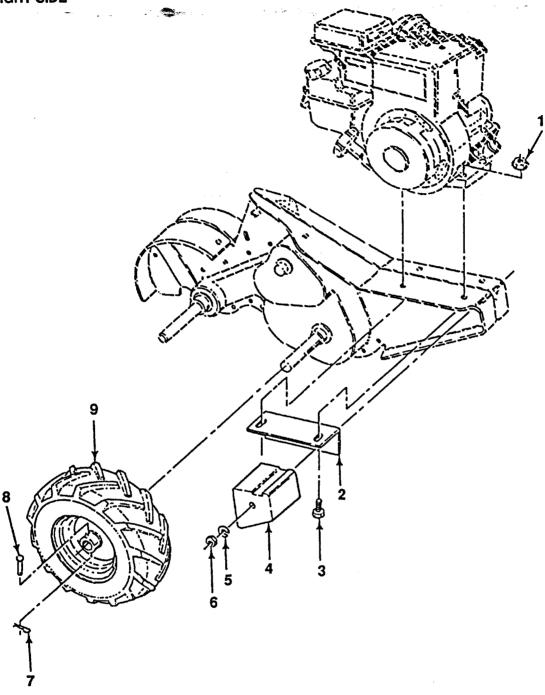
5 HP 17" CRT TILLER -- MODEL NUMBER CRT50



NOTE: All component dimensions given in U.S. inches.
1 inch = 25.4 mm

5 HP 17" CRT TILLER - - MODEL NUMBER CRT50

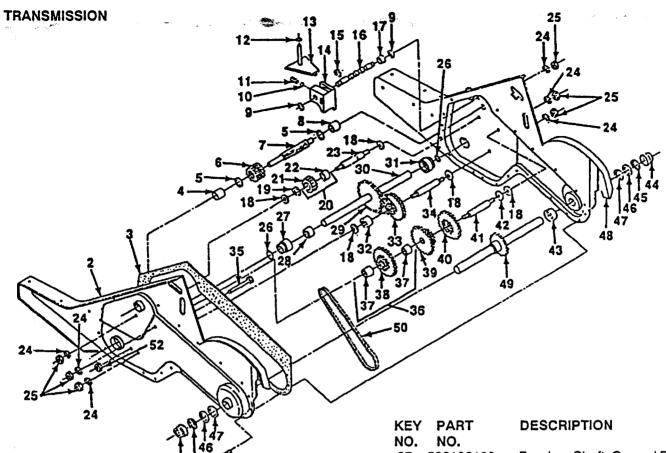
MAINFRAME, RIGHT SIDE



KEY PART	DESCRIPTION	KEY PART	DESCRIPTION
NO. NO.		NO. NO.	
1 873510500	Nut, Keps 5/16-18	8 532126875	Rivet, Drilled
2 532102332	Bracket, Reinforcment	9 532102190	Tire
3 874760524	Bolt, Hex 5/16-18 x 1-1/2	532124258	Rim
4 532102173	Counter Weight, R.H.	532124718	Tire Valve
5 810040600	Washer, Lock 3/8	532121543	Decal, Engine
6 873220600	Nut, Hex 3/8-16	532110612	Decal, Caution (Engine)
532124788	Clin. Hairpin	••	Decal, OPEI

NOTE: All component dimensions given in U.S. inches. 1 inch = 25.4 mm

5 HP 17" CRT TILLER -- MODEL NUMBER CRT50



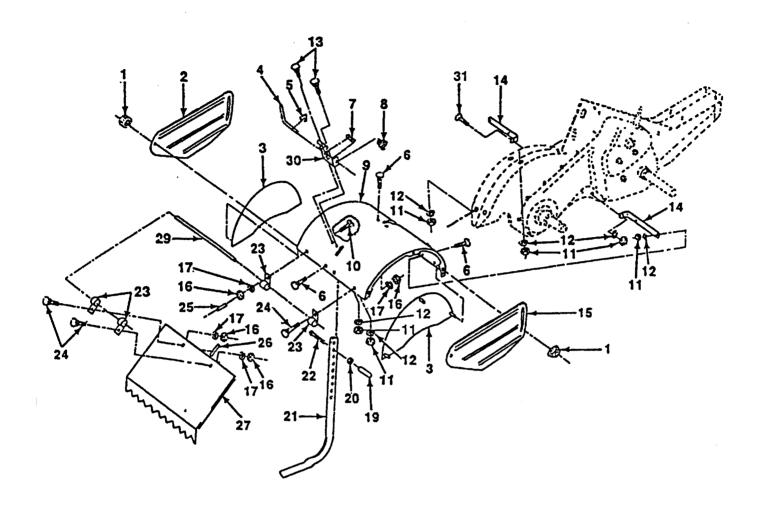
KEY		DESCRIPTION	30 31
NO.			32
	532121146	Transmission Assembly	33
		(Includes Key Nos. 2-52)	34
2	532121147	Gearcase, L.H. w/Bearing	35
		(Includes Key No. 4)	36
3	532106211	Gasket, Gearcase	
	532005020	Bearing, Needle	37
5	532001370	Washer, Thrust 5/8 x 1.10 x 1/32	38
6	532102113	Pinion, Input	39
4 5 6 7	532102110	Shaft, Input	40
8	532124792	Bearing, Needle	41
9	532102136	Washer, Seal	42
10	532124697	Ball, Steel	43
11	532100371	Spring, Shift, Fork	44
12	532106160	O-Ring	45
13	532102107	Arm, Šhift	46
14	532008353	Faul Obif	47
(5	120000039	-Ring, KID 312,000039	48
16	532102109	Shaft, Shift	
17	532104159	Spacer, Split	49
18	532004358	Washer	50
19	812000040	Ring, Klip	51
20	532102114	Gear, Assembly, Reverse Idler	52
		(Includes Key Nos. 21 and 22)	• •
1	532102115	Gear, Reverse Idler	
≟2	532006803	Bearing, Needle	NOT
23	532102111	Shaft, Reverse Idler	.,,
24	810040700	Washer, Lock 7/16	
25	873610700	Nut, Hex 7/16-20	
26	532102128	O-Ring	
		-	

		Bearing, Shaft, Ground Drive Spacer 0.765 x 1.125 x 1.23 Chain #35-50 Pitch Ground Shaft Assembly Bearing, Shaft, Ground Drive Spacer 0.70 x 1.00 x 1.150 Sprocket and Gear Assembly Shaft, Reduction (2nd) Screw, Whiz, Lock 5/16-18 x 3-1/2 Sprocket Assembly w/Bearing (Includes Key Nos. 37 and 38)
37 38 39 40 41 42 43 44 45 46 47 48	532105345 532105346 532008358	Bearing, Needle Sprocket, Tine Gear, Cluster, Red 1st & 2nd Gear, Reverse Shaft, Reduction (1st) Washer, Thrust Spacer 1.01 x 1.75 x 0.760 Cup, Formed Ring, Spiral Seal, Ring, Rubber Seal, Oil Gearcase, R.H. w/Bearing (Includes Key No. 8)
49 50 51 52	532106144 532106147 817580408 873220500 532006066	Shaft, Tine Chain, Roller #50-50 Pitch Screw 1/4-20 x 1/2 Nut, Hex 5/16-18 Grease, Plastilube #1

NOTE: All component dimensions given in U.S. inches. 1 inch = 25.4 mm

5 HP 17" CRT TILLER -- MODEL NUMBER CRT50

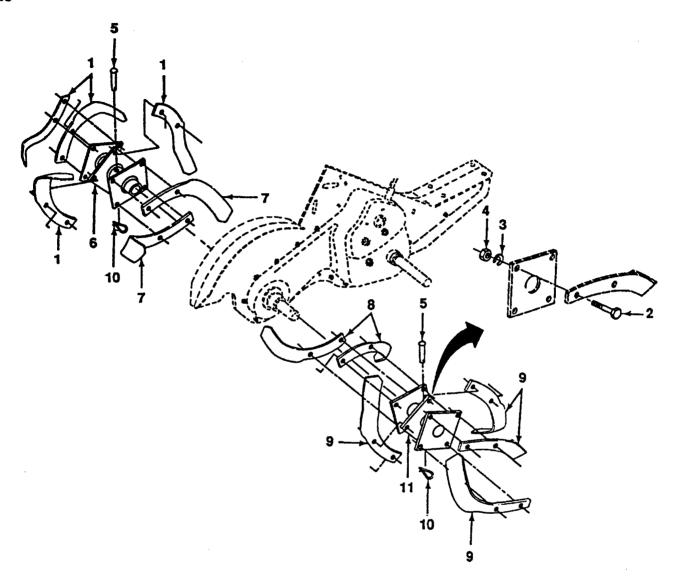
TINE SHIELD



KEY NO.	PART NO.	DESCRIPTION	KEY NO.	PART NO.	DESCRIPTION
1	898000129	Nut, Flange 5/16-18	19	532102701	Grip
2	532125012	Shield, Side outer L. H.	20	873220600	Nut, Hex 3/8-16
3	532125013	Shield, Side	21	532102156	Stake, Depth
4	532008393	Pin, Stake Depth	22	874930632	Bolt, Hex 3/8-16 x 2
5	812000036	Ring, Klip	23	532004440	Hinge
6	872140506	Bolt, Carriage 5/16-18 x 3/4 Gr 5		872140404	Bolt, Carriage 1/4-20 x 1/2 Gr. 5
7	532008394	Spring		532124717	Cap, Vinyl
8	532109230	Spring, Depth Stake	26	532109227	Pad, Idler
	532125014	Shield, Tine	27	532125016	Shield, Leveling
	872040410	Bolt, Carriage 1/4-20 x 1-1/4 Gr. 5	29	532120588	Pin, Hinge
11	873220500	Nut, Hex 5/16-18	30	532008392	Bracket, Latch
12	810040500	Washer, Lock 5/16	31	872110510	Bolt, Carriage 5/16-18 x 1-1/4
	872110508	Bolt, Carriage 5/16-18 x 1		532124263	Decal, Tine Shield
14	532124343	Bracket, Shield Tine		532120076	Decal, Warning (Leveling Shield)
`5	532125015	Shield, Side Outer R.H.		•	
	873220400	Nut, Hex 1/4-20	NOT	F. All compone	ent dimensions given in U.S. inches.
17	810040400	Washer, Lock 1/4	1101	1 inch = 25.	

5 HP 17" CRT TILLER -- MODEL NUMBER CRT50

TINES



KE NC	Y PART D. NO.	DESCRIPTION	KEY PART NO. NO.	DESCRIPTION
1	532004459	Tine, L. H. Outer	7 532006554	Tine, L. H. Inner
2	874610616	Bolt, Hex 3/8-24 x 1	8 532006555	Tine, R. H. Inner
3	810040600	Washer, Lock 3/8	9 532004460	Tine, R. H. Outer
4	873610600	Nut, Hex 3/8-24	10 532124660	Clip, Hairpin
5	532004929	Clevis Pin	11 532102382	Assembly, Hub and Plate, R. H.
6	532102380	Assembly Hub and Plate I. H.		•

NOTE: All component dimensions given in U.S. inches. 1 inch = 25.4 mm